

California's Acute Psychiatric Bed Loss February 2019

As of 2017, California had 32 hospitals licensed as freestanding Acute Psychiatric Hospitals (APH) and 28 county-based Psychiatric Health Facilities (PHF), which provide care only to individuals with acute behavioral needs. An additional 79 facilities are dedicated psychiatric units within General Acute Care Hospitals (GACH). California has nearly 440 GACHs, of which about one-fifth have such dedicated psychiatric units. Combined, these hospitals supply the 6,777 beds available around the state for individuals in need of short-term, acute level of care, psychiatric inpatient services.

The primary data source for this report is the current (2017) financial and utilization data reports from the Office of Statewide Health Planning and Development (OSHPD). It is important to note that none of the data in this document includes beds from the five very large, state-owned hospitals in Fresno, Napa, Los Angeles, San Bernardino, and San Luis Obispo Counties, since their beds are typically not available to the general public, with most patients being admitted by court order. The remaining pages of this document are described below.

Acute Psychiatric Inpatient Bed Closures/Downsizing - Pages 2-4

These pages contain graphs illustrating the severity of the bed loss in the state. The first page, first chart shows the loss in the number of facilities with inpatient psychiatric beds since 1995. The state has lost 42 facilities, either through the elimination of psychiatric inpatient care, or complete hospital closure, a drop of over 23%.

The second chart shows the decline in beds from 1995 to the present. While there has been an increase in beds beginning in 2012, California has lost nearly 30% of the beds it had in 1995, a drop of more than 2570 beds.

The third chart displays the increase in the patient-to-bed gap, statewide. A panel of 15 leading psychiatric experts was consulted and asked to look at specific criteria such as number of individuals who need hospitalization, the average length of hospital stays, and current state and federal financing structures. Using these criteria, the panel concluded that 50 public psychiatric beds per 100,000 individuals (or 1:2000) is the absolute minimum number required to meet current needs. This number, however, is contingent upon the availability of appropriate outpatient services in the community. In 1995, California fell short of this target by nearly 1,400 beds, having only 29.5 beds per 100,000 residents. That gap has increased to nearly 4,000 beds in 2017, with the state having 17.16 psychiatric inpatient beds for every 100,000 residents. This is a loss of over 42% of the beds per capita in California since 1995.

The fourth chart shows the increase in California's population over the same period of time. Since 1995, the state has gained more than seven and a half million people, a growth of nearly 25%, with the 2017 population of more than 39.5 million.

Pages 3 and 4 show similar tracking for Child/Adolescent beds (from 2009 to present) and PHF beds (from 2000 to present).

Psychiatric Inpatient Care Units and Freestanding Psychiatric Hospitals Comparative Data – Page 5

This page provides a comparison of California to the rest of the United States. National data comes from the American Hospital Association's (AHA) Annual Survey of Hospitals. From these figures, we subtracted California's numbers to arrive at the 49-state data. Census data was used to calculate the number of beds per person. California's bed rate is one bed for every 5,834 people, as of 2017, worse than the rest of the nation's average of one bed for every 4,238 people. California's crisis is not unique, but we fare far worse, comparatively.


Acute Care Inpatient Psychiatric Bed Distribution by County - Page 6

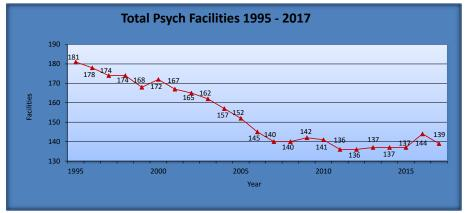
This page of the document breaks California data down by county in an attempt to illustrate the different types of beds available. Also listed are beds reserved for patients with chemical dependency needs and beds in Psychiatric Health Facilities. All data is from OSHPD annual reports. The chart also shows that 25 of California's 58 counties have no inpatient psychiatric services. The remaining pages 7-14 visually show the bed distribution across the state, illustrating the vast areas between and without particular services.

This document is considered public information and may be distributed freely. It is updated annually, typically in September or October, and is available for download at www.calhospital.org/PsychBedData.

Acute Psychiatric Inpatient Bed Closures/Downsizing California, 1995 - 2017

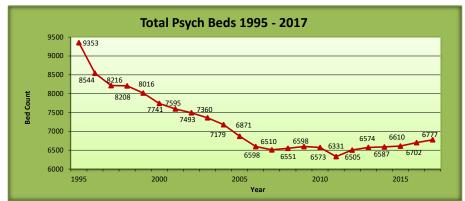




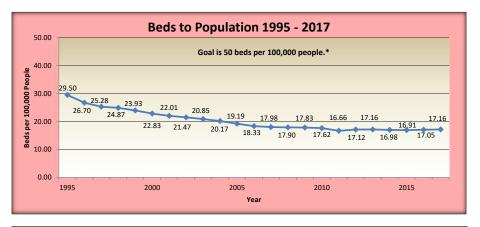


PSYCH BED CHANGE
1995 9353
2017 6777

Total Change -2576
% Change -27.5%



*Extrapolated from Treatment Advocacy Center figure of 1 bed per 2000.

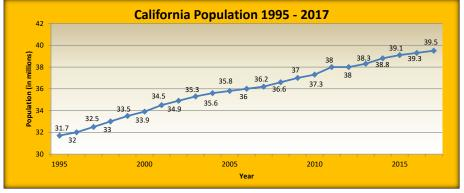


POPULATION* GROWTH

1995 31.7
2017 39.5

Total Change 7.8
% Growth 24.6%

*estimated in millions



Psych Data Source: OSHPD (Includes city and county hospitals, but not state hospitals. Also includes Psychiatric Health Facilities. Population Data Source: U.S. Census Bureau

Updated 2/26/2019

This document is updated annually, typically in September or October. The current version is posted at: www.calhospital.org/PsychBedData

Contact:

Sheree Lowe, VP Behavioral Health

California Hospital Association

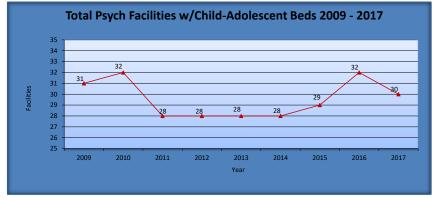
1215 K St., Ste. 800 · Sacramento, CA 95814

slowe@calhospital.org (916) 552-7576

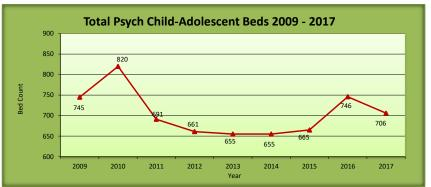
Child/Adolescent Acute Psychiatric Inpatient Bed Closures/Downsizing California, 2009 - 2017



PSYCH FACI	LITY CHANGE
2009	31
2017	30
Total Change	4
% Change	-3.2%

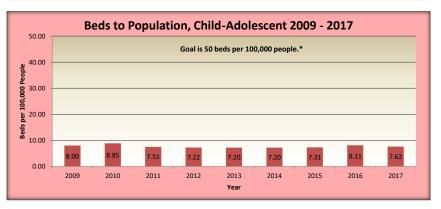


PSYCH BED CHANGE 2009 745 2017 706 Total Change % Change

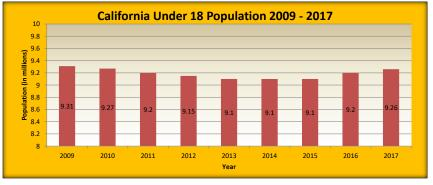


BED GAP PROGRESS 2009 8.00 2017 7.62 Total Change % Change

*Extrapolated from Treatment Advocacy Center figure of 1 bed per 2000.



POPULATION* GROWTH 2009 9.31 2017 9.26 **Total Change** -0.05 % Growth -0.5% *estimated in millions



Psych Data Source: OSHPD (Includes city and county hospitals, but not state hospitals. Also includes Psychiatric Health Facilities. Population Data Source: U.S. Census Bureau

This document is updated annually, typically in September or October. The current version is posted at: www.calhospital.org/PsychBedData

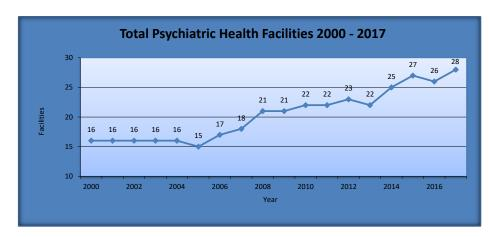
Contact:

Sheree Lowe, VP Behavioral Health California Hospital Association 1215 K St., Ste. 800 · Sacramento, CA 95814 (916) 552-7576 slowe@calhospital.org



FACILITY CHANGE
2000 16
2017 28

Total Change 12
% Change 75.0%







Psych Data Source: OSHPD

Updated 2/26/19

This document is updated annually, typically in September or October. The current version is posted at: www.calhospital.org/PsychBedData

Contact:

Sheree Lowe, VP Behavioral Health
California Hospital Association
1215 K St., Ste. 800 · Sacramento, CA 95814
slowe@calhospital.org (916) 552-7576



Psychiatric Inpatient Care Units and Freestanding Psychiatric Hospitals 2017 Comparative Data – Nation and California

	GACHs ¹ w/Psych	# Psych Beds	APHs² & PHFs³	# Psych Beds	Total Hospitals	Total Beds	
Nation	1089	35,198	417	39,112	1506	74,310	
49 States	1010	31,694	357	35,839	1367	67,533	
California	79	3504	60	3273	139	6777	

2017 Population Comparison

Nation 325,719,178 1 psych bed for every 4383 people 49 States 286,182,525 1 psych bed for every 4238 people California 39,536,653 1 psych bed for every 5834 people

Experts estimate a need for a *minimum* of 1 public psychiatric bed for every **2000** people for hospitalization for individuals with serious psychiatric disorders.* This number is contingent upon the availability of appropriate outpatient services in the community.**

Sources

National data: Health Forum, AHA Annual Survey of Hospitals

Hospitals with psychiatric or alcoholism/chemical dependency units are registered community hospitals that reported having such a unit for that year. Acute Psychiatric Hospitals also include children's psychiatric hospitals, but exclude chemical dependency hospitals. State owned facilities are similarly excluded.

California data: OSHPD

General Acute Care Hospitals include city and county hospitals, but not state hospitals. Acute Psychiatric Hospitals include city and county hospitals, but not state hospitals. Also includes county-owned Psychiatric Health Facilities.

49 State data: OSHPD data subtracted from AHA data. Includes the District of Columbia.

Population data: U.S. Census Bureau

*Torrey, E. F., Entsminger, K., Geller, J., Stanley, J. and Jaffe, D. J. (2008). "The Shortage of Public Hospital Beds for Mentally Ill Persons."

Contact: **Sheree Lowe**, VP Behavioral Health · California Hospital Association 1215 K St., Ste. 800 · Sacramento, CA 95814 · (916) 552-7576 · <u>slowe@calhospital.org</u>

Revised 2/26/19

¹ General Acute Care Hospitals ² Acute Psychiatric Hospitals ³ Psychiatric Health Facilities

^{**}Stetka, B. (2010). "US Psychiatric Resources: A Country in Crisis."

Acute Care Inpatient Psychiatric Bed Distribution

Not all beds are available to individuals on LPS involuntary holds. Does not include data from state-operated hospitals.

								Beds				
County	Population	Total Psych	Adult	Child /Adol	Gero- Psych*	Psych IC**	PHF***1	per 100k²	Beds Needed ³	Chem/ Dep ¹		
Alameda	1,663,190	349	293	56	0	0	42	20.98	832	74		
Alpine	1,120	0	0	0	0	0	0	0.00	1	0		
Amador	38,626	0	0	0	0	0	0	0.00	19	0		
Butte	229,294	46	46	0	0	0	16	20.06	115	0		
Calaveras	45.670	0	0	0	0	0	0	0.00	23	0		
Colusa	21,805	0	0	0	0	0	0	0.00	11	0		
Contra Costa	1,147,439	108	84	24	0	0	0	9.41	574	8		
Del Norte	27,470	0	0	0	0	0	0	0.00	14	0		
El Dorado	188,987	16	16	0	0	0	16	8.47	94	0		
Fresno	989,255	93	77	16	0	0	32	9.40	495	0		
Glenn	28,094	0	0	0	0	0	0	0.00	14	0		
Humboldt	136,754	16	16	0	0	0	16	11.70	68	0		
Imperial	182,830	0	0	0	0	0	0	0.00	91	0		
Inyo	18,026	0	0	0	0	0	0	0.00	9	0		
Kern	893,119	156	123	33	0	0	16	17.47	447	0		
Kings	150,101	0	0	0	0	0	0	0.00	75	0		
Lake	64,246	0	0	0	0	0	0	0.00	32	0		
Lassen	31,163	0	0	0	0	0	0	0.00	16	0		
Los Angeles	10,163,507	2,328	2011	231	0	86	48	22.91	5.082	191		
Madera	156,890	0	0	0	0	0	0	0.00	78	0		
Marin	260,955	17	17	0	0	0	0	6.51	130	0		
Mariposa	17,569	0	0	0	0	0	0	0.00	9	0		
Mendocino	88,018	0	0	0	0	0	0	0.00	44	0		
Merced	272,673	16	16	0	0	0	16	5.87	136	0		
Modoc	8,859	0	0	0	0	0	0	0.00	4	0		
Mono	14,168	0	0	0	0	0	0	0.00	7	0		
Monterev	437,907	40	40	0	0	0	0	9.13	219	0		
Napa	140,973	37	37	0	0	0	0	26.25	70	0		
Nevada	99,814	0	0	0	0	0	0	0.00	50	0		
Orange	3,190,400	507	475	32	0	0	0	15.89	1,595	193		
Placer	386,166	16	16	0	0	0	16	4.14	193	0		
Plumas	18,742	0	0	0	0	0	0	0.00	9	0		
Riverside	2,423,266	199	178	12	0	9	16	8.21	1,212	121		
Sacramento	1,530,615	451	393	58	0	0	82	29.47	765	0		
San Benito	60,310	0	0	0	0	0	0	0.00	30	0		
San Bernardino	2,157,404	359	283	76	0	0	0	16.64	1.079	18		
San Diego	3,337,685	694	480	65	0	149	0	20.79	1,669	31		
San Francisco	884,363	300	218	35	47	0	0	33.92	442	1		
San Joaquin	745,424	50	50	0	0	0	16	6.71	373	1		
San Luis Obispo	283,405	16	16	0	0	0	16	5.65	142	0		
San Mateo	771,410	117	92	1	24	0	0	15.17	386	0		
Santa Barbara	448,150	36	36	0	0	0	16	8.03	224	34		
Santa Clara	1,938,153	246	246	0	0	0	40	12.69	969	0		
Santa Cruz	275,897	16	16	0	0	0	16	5.80	138	0		
Shasta	179,921	37	37	0	0	0	16	20.56	90	0		
	2,999	0			0	0		0.00	1	0		
Sierra			0	0			0					
Siskiyou	43,853	77	0	0	0	0	0	0.00 17.29	22	0		
Solano	445,458	77	64	13	0	0	16		223	0		
Sonoma	504,217	95	75	20	0	0	0	18.84	252	0		
Stanislaus	547,899	83	83	0	0	0	16	15.15	274	4		
Sutter	96,648	32	32	0	0	0	32	33.11	48	0		
Tehama T:::	63,926	0	0	0	0	0	0	0.00	32	0		
Trinity	12,709	0	0	0	0	0	0	0.00	6	0		
Tulare	464,493	63	63	0	0	0	0	13.56	232	0		
Tuolumne	54,248	0	0	0	0	0	0	0.00	27	0		
Ventura	854,223	130	96	34	0	0	0	15.22	427	0		
Yolo	219,116	31	31	0	0	0	0	14.15	110	0		
Yuba	77,031	0	0	0	0	0	0	0.00	39	0		

TOTALS

							Beds		
State	Total		Child/	Gero-			per	Beds	Chem/
Population	Psych	Adult	Adol	Psych	Psych IC	PHF ¹	100k²	Needed	Dep
39,536,653	6,777	5,756	706	71	244	500	407.47	19,768	676

²⁵ Counties w/o Adult Beds (43% of state)

Sources: Population data from US Census Bure All other data from OSHPD 2017 repo

NOTE: PHF beds included in respective categories (e.g., adult, etc.). CD beds are not.
 NOTE: Beds per 100,000 residents goal is 50
 NOTE: Lacking insufficient community resources

⁴² Counties w/o Child/Adolescent Beds (72% of state)

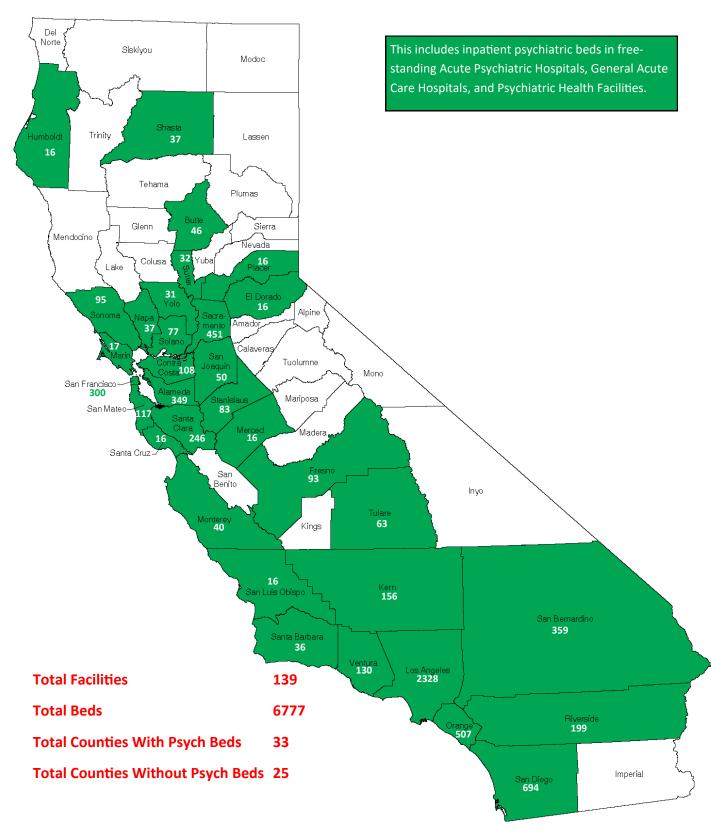
⁵⁶ Counties w/o Gero-Psych (Long-Term) Beds (97% of state)

⁵⁵ Counties w/o Psych Intensive Care Beds (95% of state)

⁴⁸ Counties w/o Chemical Dependency Beds (83% of state)

²⁵ Counties Have **ZERO** Inpatient Psych Services (43% of state)

Acute Care Inpatient Psychiatric Bed Distribution Counties with Psychiatric Inpatient Beds



Source: OSHPD 2017 data

This document is updated annually, typically in September or October.

Updated February 26, 2019

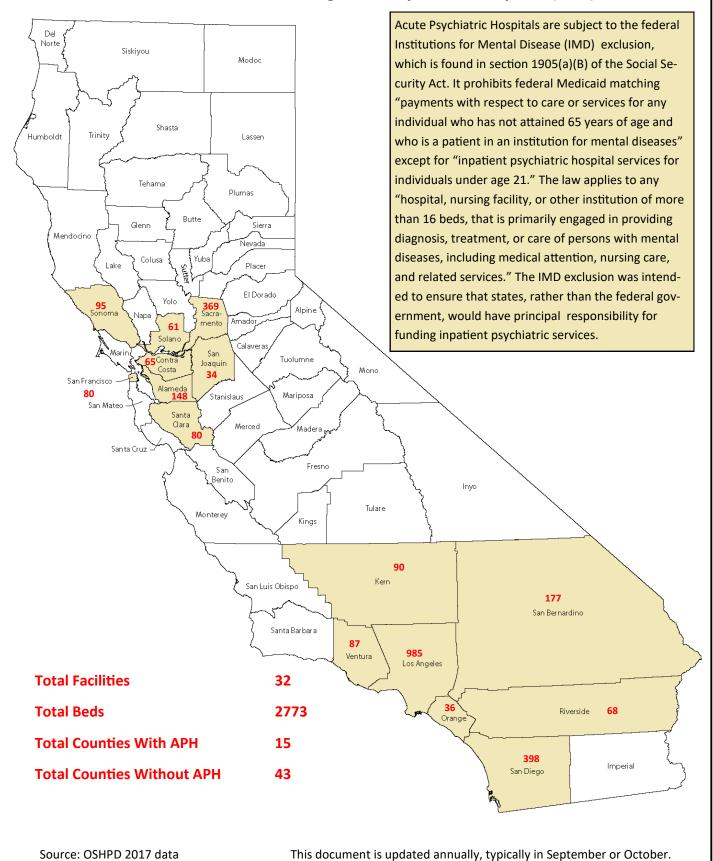
The current version can be found at www.calhospital.org/PsychBedData

Acute Care Inpatient Psychiatric Bed Distribution Counties with General Acute Care Hospitals (GACH) with Dedicated Psychiatric Units Del Norte The majority of California's inpatient psychiatric beds Siskiyou Modoc are located in general acute care hospitals, and these beds are most prone to fluctuations in numbers from year to year. Trinity Humboldt 21 Lassen Plumas Glenn 30 Mendocino Vevada Yuba Colusa 31 El Dorado Yolo Alpine Amado Tuolumne Costa 43 Joaquin Mono San Francisco 67 Alameda 159 220 Mariposa San Mateo Santa Merced Madera Santa Cruz 61 Fresno Benito Inyo Tulare Monterey Kings 63 40 Kern San Luis Obispo 50 182 San Bernardino Santa Barbara 20 43 1295 Ventura Los Angeles **Total Facilities 79** 471 **Total Beds** 3504 Riverside 115 **Total Counties With GACH psych** 22 296 Imperial San Diego **Total Counties W/O GACH psych** 36 Source: OSHPD 2017 data This document is updated annually, typically in September or October.

The current version can be found at www.calhospital.org/PsychBedData

Updated February 26, 2019

Acute Care Inpatient Psychiatric Bed Distribution Counties with Freestanding Acute Psychiatric Hospitals (APH)

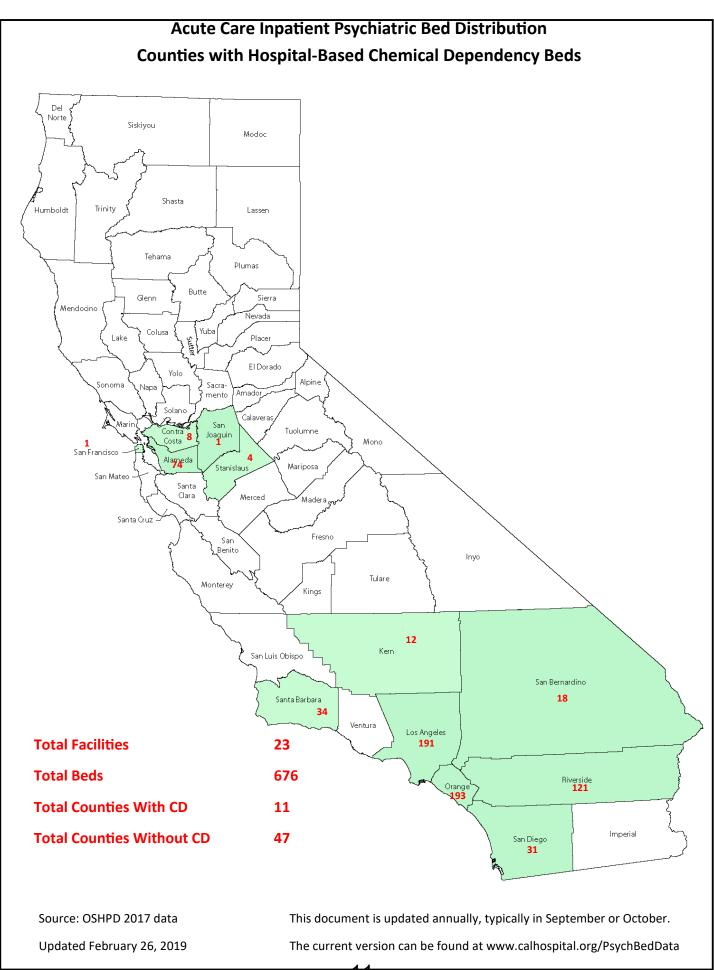


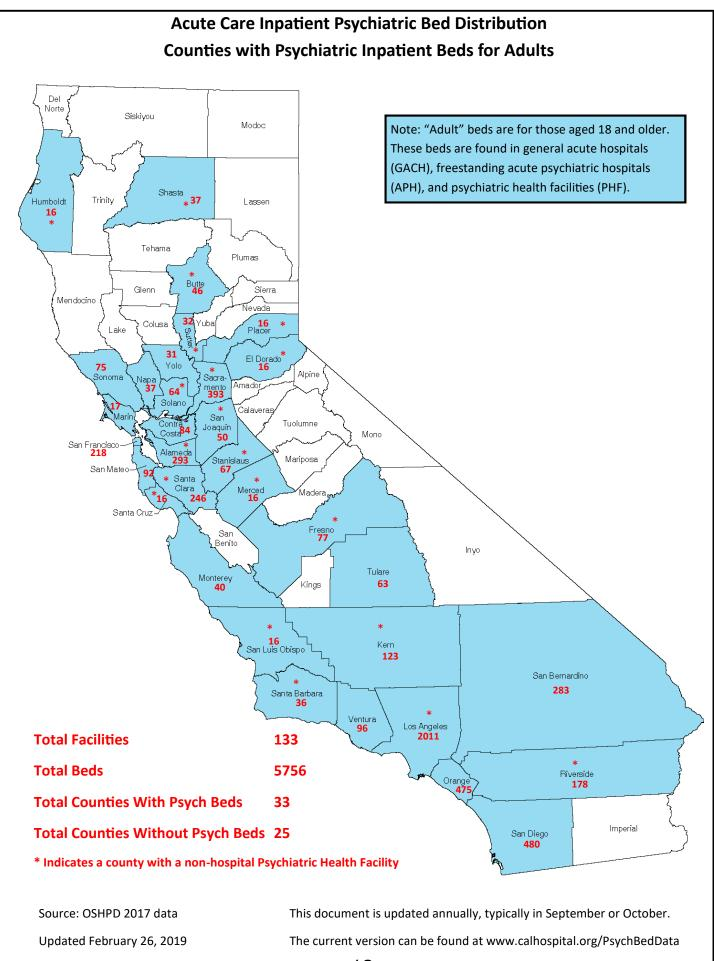
9

The current version can be found at www.calhospital.org/PsychBedData

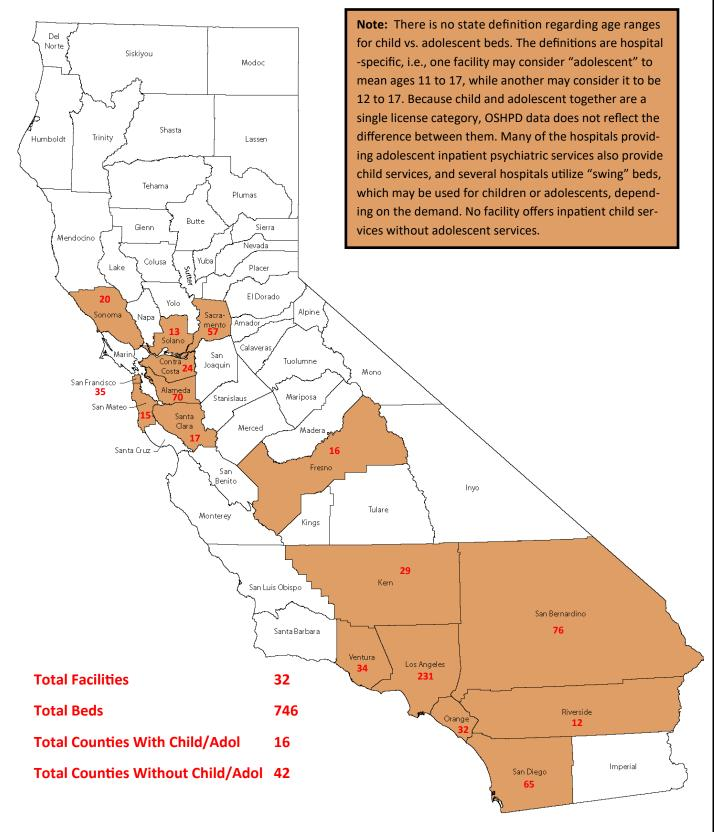
Updated February 26, 2019

Acute Care Inpatient Psychiatric Bed Distribution Counties with Non-Hospital Psychiatric Health Facilities (PHF) A psychiatric health facility (PHF) is defined as a health Siskiyou Modoc facility, licensed by the State Department of Health Care Services, that provides 24-hour inpatient care. This care includes, but is not limited to: psychiatry, clin-16 ical psychology, psychiatric nursing, social work, reha-Humboldt Lassen bilitation, drug administration, and appropriate food services for those persons whose physical health needs can be met in an affiliated hospital or in outpatient Tehama Plumas settings. (Health & Safety Code Section 1250.2) 16 Glenn Mendocino Nevada 32 16 Alpine Sonoma 16 Amador mento 82 . Calaveras Tuolumne Joaquin Costa Mono 16 San Francisco Mariposa San Mateo 16 Santa Cruz San 32 Benito Inyo Tulare Monterey Kings 16 San Luis Obispo 16 San Bernardino Santa Barbara 48 Ventura Los Angeles **Total Facilities** 28 **Total Beds** 500 16 Riverside **Total Counties With PHF** 20 Imperial **Total Counties Without PHF** 38 San Diego Source: OSHPD 2017 data This document is updated annually, typically in September or October. Updated February 26, 2019 The current version can be found at www.calhospital.org/PsychBedData





Acute Care Inpatient Psychiatric Bed Distribution Counties with Inpatient Beds for Children/Adolescents



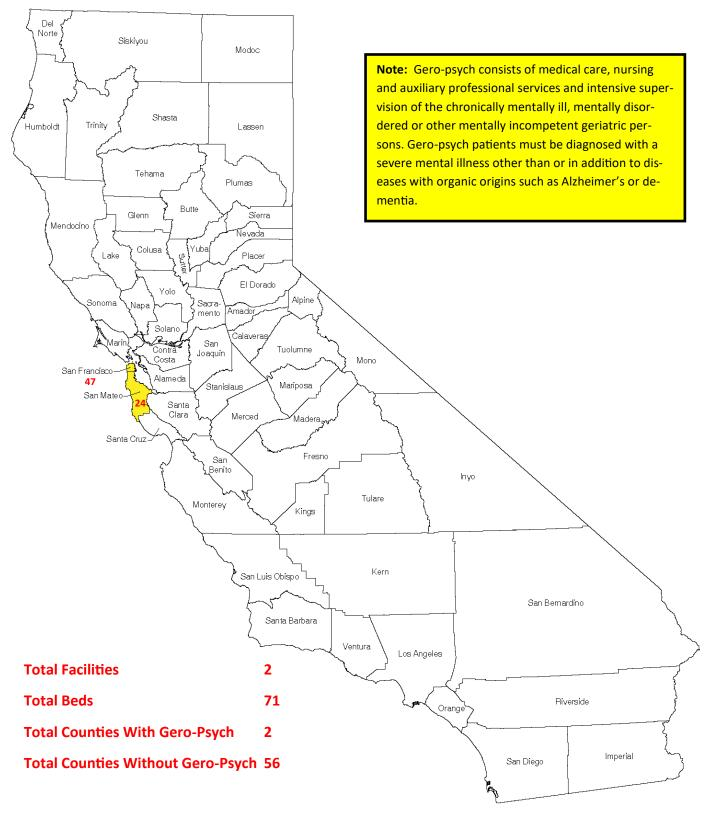
Source: OSHPD 2016 data

This document is updated annually, typically in September or October.

Updated March 28, 2018

The current version can be found at www.calhospital.org/PsychBedData

Acute Care Inpatient Psychiatric Bed Distribution Counties with Inpatient Beds for Gero-Psych



Source: OSHPD 2017 data

This document is updated annually, typically in September or October.

Updated February 26, 2019

The current version can be found at www.calhospital.org/PsychBedData